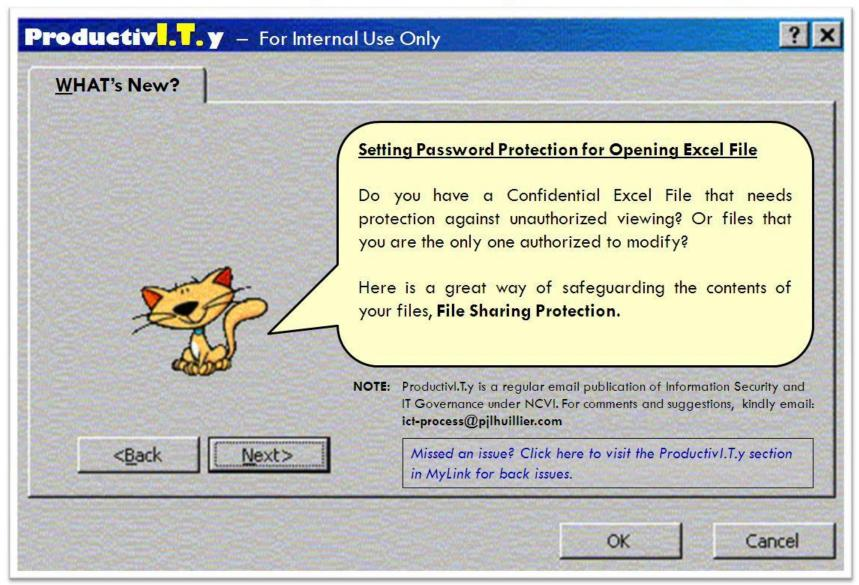
REMINDER: Emailed to a group account. Do NOT reply using the email group account.



Excel Tip: File Sharing Protection

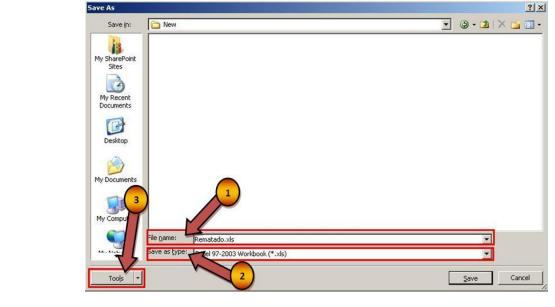
There are two ways to protect your Excel File against unauthorized File Sharing.

- Password Protection upon Opening the File
- Password Protection in Modifying the File

To Setup File Sharing Protection:



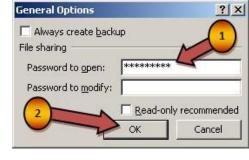
- 1. Upon completing your file, click the Microsoft Office button and then select **Save As**.
- 2. This will prompt the Save As Dialog box.
- 3. Provide your desired File Name and File Type.
- 4. Before clicking Save button, click the Tools button on the bottom left part of the Save As Dialog.



- 5. On the **Tools** options, select **General Options**. Kaizen Admin Tasks rk Places X Delete lter Rename ients Print Map Network Drive... Properties Web Options... Rematado.xls General Options .. Excel 97-2003 Workbook (*.xls) Compress Pictures... Tools
 - 6. This will display the File Sharing Options.

To Setup Password Protection upon Opening the file

7. Provide your desired Password in the **Password to open** text box.



8. Then click Ok button. Excel ask you to retype your Password for confirmation. Click Ok button again.

Confirm Password	
Reenter password to proceed.	1
Caution: If you lose or forget the pa recovered. It is advisable to keep a l	
their corresponding workbook and sh place Remember that passwords a	
OK OK	Cancel

- 9. It will redirect you back to the **Save As** dialog box.
- 10. You can now save your excel file. Click Save button.
- 11. The next time you will open your file, it will ask for the Password.

Password	?
'Rematado.xls' is protected.	
Password:	
ОК	Cancel

To Setup Password Protection in Modifying the file

12. Provide your desired Password in the **Password to modify** text box.



101	. Then click Ok button. This will ask you to retype your Password for confirmation. Click Ok button again.
	Reenter password to modify.
	Caution: Password to modify is not a security feature. This
	document is protected from unintentional editing. However, the document is not encrypted. Malicious users can edit the
	file and ove the password.
	OK Cancel
14.	It will redirect you back to the Save As dialog box.
	. It will redirect you back to the Save As dialog box. . You can now save your excel file. Click Save button.
15.	. You can now save your excel file. Click Save button.
15.	. You can now save your excel file. Click Save button. . The next time you will open your file, it will ask for the Password for write access to be able to modify the file. Else
15.	. You can now save your excel file. Click Save button.
15.	You can now save your excel file. Click Save button. The next time you will open your file, it will ask for the Password for write access to be able to modify the file. Else it will be opened as Read-Only file.
15.	You can now save your excel file. Click Save button. The next time you will open your file, it will ask for the Password for write access to be able to modify the file. Else it will be opened as Read-Only file.
15.	You can now save your excel file. Click Save button. The next time you will open your file, it will ask for the Password for write access to be able to modify the file. Else it will be opened as Read-Only file. Password 'Rematado.xls' is reserved by Leo Angelo Listana
15.	You can now save your excel file. Click Save button. The next time you will open your file, it will ask for the Password for write access to be able to modify the file. Else it will be opened as Read-Only file. Password 'Rematado.xls' is reserved by Leo Angelo Listana Enter password for write access, or open read only.
15.	You can now save your excel file. Click Save button. The next time you will open your file, it will ask for the Password for write access to be able to modify the file. Els it will be opened as Read-Only file. Password 'Rematado.xls' is reserved by Leo Angelo Listana
15.	You can now save your excel file. Click Save button. The next time you will open your file, it will ask for the Password for write access to be able to modify the file. Els it will be opened as Read-Only file. Password 'Rematado.xls' is reserved by Leo Angelo Listana Enter password for write access, or open read only.